Gas Tax Facts

State Transportation and Your Fuel Tax Dollars









After the nickel for public education, the monthly net to the highway fund is \$7.14.

Monthly state fuel tax examples



\$9.30

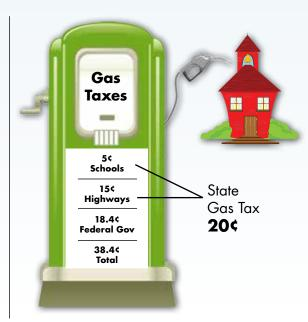
2015 Ford F-150 Truck

21.5 miles per gallon 1,000 miles driven per month



\$6.15
2015 Nissan
Altima Sedan

32.5 miles per gallon 1,000 miles driven per month



Did you know?

While **fuel costs have tripled**, the **gas tax**— the primary way we pay for our roads —

has stayed the same since 1991.

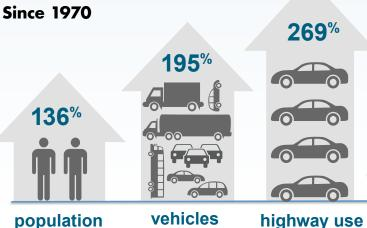
Gallon of Gas

Gas Tax Portion

Because of **inflation**, we have less and less money available to pay for roads and bridges.

What is the problem?

The **demand for roadway space** has grown much faster than the **supply** of that space. **It's that simple.**



The average **Texan**

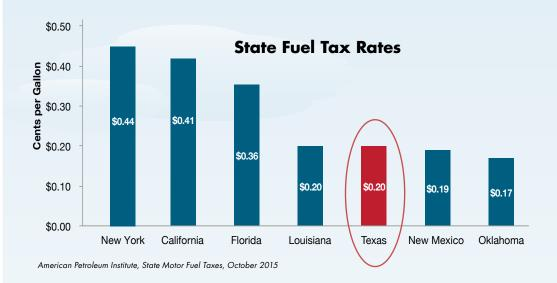
loses nearly \$1,000 and 44 hours

every year due to traffic jams

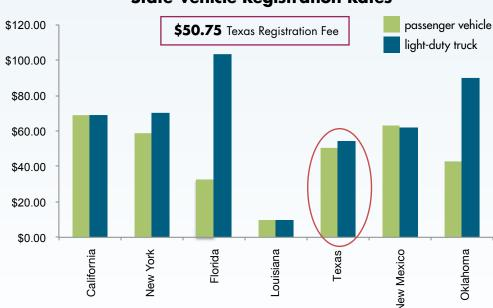
21%

highway use highway space

How does Texas compare to other states?







Source: https://www.dmv.ca.gov/portal/dmv/detail/pubs/brochures/fast_facts/ffvr34

http://dmv.ny.gov/registration/registration-fees-use-taxes-and-supplemental-fees-passenger-vehicles

http://www.flhsmv.gov/fees/

http://revenue.louisiana.gov/TaxForms/20164(8_02).pdf

http://www.txdmv.gov/motorists/register-your-vehicle

http://www.mvd.newmexico.gov/register-your-vehicle.aspx#/new

https://www.ok.gov/tax/Individuals/Motor_Vehicle/Tag,_Tax,_Title_&_Fees/index.html



Where does the state get funding for roads?

Sources of State Highway Fund Revenue

Estimate 2016

Motor Fuel Lubricants Tax	\$44,500,000
Motor Vehicle Registration Fees	\$1,419,568,000
Special Vehicle Permit Fees	\$101,232,000
Sale of Publications/ Advertising	\$6,600,000
Supplies/Equipment/ Services–Federal/Other	\$184,434,000
Interest on State Deposits/Investments, General Non Program	\$21,946,000
Motor Fuel Taxes Allocations	\$2,558,220,000
Severance Taxes Allocations (reflect voter approval SJR 1)	\$1,134,668,000
Reimbursements, Loan Repayments, Royalties, Fees, Land Rental/Sale, and Other Sources	\$202,021,000
Federal Sources	\$5,227,988,000
TOTAL \$10,9	01,177,000

Source: Texas Comptroller of Public Accounts, Certification Revenue Estimate, 2016-2017,



http://store.mintel.com/pay-tv-and-home-communication-services-us-march-2015 http://www.statisticbrain.com/gym-membership-statistics/

http://www.americanpetproducts.org/press_industrytrends.asp

	÷232
ting Out	÷327
ilites	÷93
hicle Insurance	
II Phone Service	÷80
outine Dog Care	ė91
ym Membership	÷58
	÷141
able Bundle	
internet, television and telephone)	



What does it cost to build?



Freeway Interchange \$350 million



Overpass \$7 million per lane mile



Freeway Widening \$8 million per lane mile